J305 PLASTIC CAM FOR SIMPLE LATCHING



J

Materials:

Reinforced polyamide. Resistant to oils and greases.

Surface finish: Satin.

Colour: Black (RAL 9011).

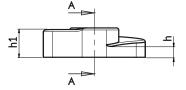
Inserts:

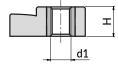
Brass insert with threaded through hole (thread tolerance 6H).

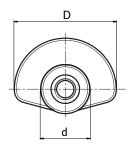
Special Requests:

• None.

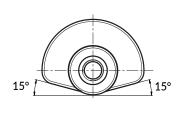


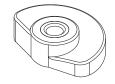


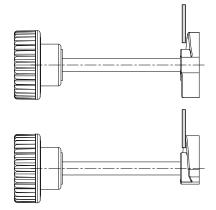




This cam can be used in combination with any handwheel with stud. In this way, as illustrated in the sketch to the side, the assembly becomes a simple latch for securing doors. Turning the handwheel also rotates the cam, which, being a spiral shape, varies the grip thickness to latch onto the door.







Code	art.	D	d	Н	h	h1	d1 6н	ĝ
-	J30525.TM0501	25	12	7,2	3	6,8	M5	3
BOTELO								

305 ()